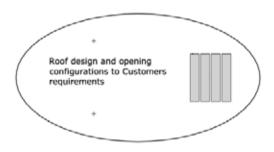
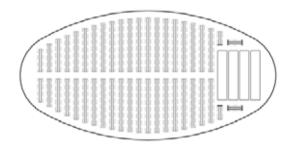
Tel: + 353 (0)59 9159100 Fax: + 353 (0)59 9159831 UK Mobile: + 44 (0) 7540 564 276

Email: sales@carlowtanks.com

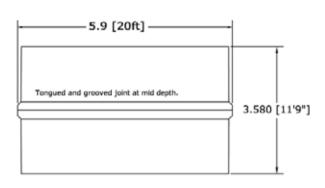
8,000 GALLON (36 Cubic Metre) ELLIPTICAL TANK For agricultural use



ROOF PLAN



8000 Gallon Tank Slatted Roof Option



SIDE ELEVATION

- 1. Select lid suitable to your application.
- Select inlet and outlets location if desired, mark location and size of these on the drawing.
- 3. Fill out the farm order confirmation with drawings and post it to out office.

Tanks require a level, well compacted base of CI 804, thickness of which will depend on site conditions typically 150mm thick (1/2ft).

Lorry must be able to reverse to the edge of the excavation.

Tank is then installed by a crane at the rear of the lorry.

After installation we recommend filling the tank with water to prevent flotation until backfilling is complete (only in high water table areas).

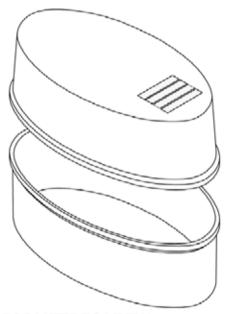
Site with a high water table may require a hoop of concrete with rebar at the base of the tank to prevent flotation.

Tank should be backfilled with material free of boulders and large stones.

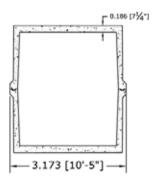
Weight of base 12.67 Te Weight of Lid 12.67 Te

Solid lids can carry 5.8 Te wheel load

Slatted lids can carry 4 Te wheel load



ISOMETRIC VIEW



SHORT SECTION







